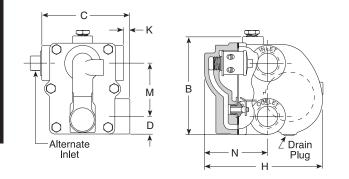


A & AI Series Float & Thermostatic Steam Trap

Cast Iron for Horizontal Installation, With Thermostatic Air Vent

For Pressures to 175 psig (12 bar)...Capacities to 8,600 lb/hr (3,900 kg/hr)



Model A Traps

#### Description

Armstrong A & AI Series F&T traps are for industrial service from 0 to 175 psig and feature a balanced pressure phosphor-bronze type bellows caged in stainless steel. Armstrong A & AI Series F&T traps are designed for service on heat exchange equipment where there is a need to vent air and non-condensable gases quickly.

The **AI Series F&T** traps feature the convenience of in-line connections with the same rugged internals found in the A Series.

## **Maximum Operating Conditions**

Maximum allowable pressure (vessel design): 175 psig @ 377°F (12 bar @ 191°C)

#### Maximum operating pressure:

Model 30-A, AI: Model 75-A, AI: Model 125-A, AI: Model 175-A, AI: 30 psig (2 bar) saturated steam 75 psig (5 bar) saturated steam 125 psig (8.5 bar) saturated steam 175 psig (12 bar) saturated steam

bronze bellows, caged in stainless steel

**NOTE:** Cast iron traps should not be used in systems where excessive hydraulic or thermal shock are present.

### Connections

Screwed NPT and BSPT

### **Materials**

 Body and cap:
 ASTM A48 Class 30

 Internals:
 All stainless steel—304

 Valve:
 Stainless steel—440

 Seat:
 Stainless steel—303 (ASTM A582) Stainless steel—440F in 1-1/2" and 2"

 Thermostatic air vent:
 Stainless steel and bronze with phosphor

 Model Al Traps

#### Options

Integral vacuum breaker. Add suffix VB to model number.

**CAUTION:** Do not use a conventional vacuum breaker open to the atmosphere in any system that incorporates a mechanical return system that carries pressure less than atmospheric pressure. This includes all return systems designated as vacuum returns, variable vacuum returns or subatmospheric returns. If a vacuum breaker must be installed in such a system, it should be of the type that is loaded to open only when the vacuum reaches a calibrated level well in excess of the design characteristics of the system.

## Specification

Float and thermostatic steam trap, type ... in cast iron, with thermostatic air vent.

For a fully detailed certified drawing, refer to CD #1009.

### How to Order

Pressure	Model	Connection Size	Option		
75	AI	2	VB		
30 75 125 175	A = Standard Connection	3 = 3/4"  4 = 1"  5 = 1-1/4"  6 = 1-1/2"  8 = 2"	VB = Vacuum Breaker		
	AI = In-line Connection	2 = 1/2" 3 = 3/4" 4 = 1"			

A & Al Series Traps												
Trap Series Model A						Model Al						
Pipe Connections	in	mm	in	mm	in	mm	in	mm	in	mm	in	mm
	3/4	20	1	25	1-1/4	32	1-1/2	40	2	50	1/2, 3/4, 1	15, 20, 25
"B" (Height)	5-1/8	130	5-1/8	130	5-13/16	148	7-7/16	189	9-3/4	248	5-1/2	140
"C" (Face to Face)	4-7/8	124	4-7/8	124	4-5/8	117	5-3/4	146	7-5/8	194	5	127
"D" (Bottom to @)	1	25.4	1	25.4	1-7/32	31.0	1-13/32	35.7	1-11/16	42.9	2-9/16	65.1
"H" (Width)	6-7/16	164	6-7/8	164	8-1/8	206	8-7/16	214	11-5/8	295	6-1/2	165
"K" (Connection Offset)	3/8	95.2	3/8	95.2	_	_	_				_	
"M" (ᇉ to ᇉ)	3	76.2	3	76.2	3	76.2	4-3/16	106	6	152	_	
"N" (Top to €)	3-3/8	85.7	3-3/8	85.7	3-3/4	95.2	3-3/4	95.2	5	127	3-11/16	93.7
Weight Ib (kg)	9-1/2	(4.3)	8-1/4	(3.7)	11 (	5.0)	18-3/4	(8.5)	40 (1	8.1)	9-3/4	(4.4)

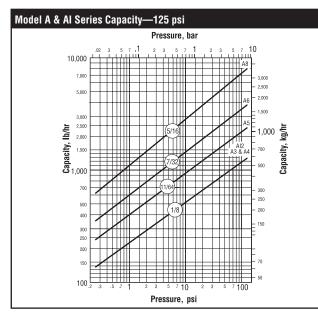
NOTE: Cast iron traps should not be used in systems where excessive hydraulic or thermal shock are present.

Designs, materials, weights and performance ratings are approximate and subject to change without notice. Visit armstronginternational.com for up-to-date information.

# A & Al Series Float & Thermostatic Steam Trap

**Cast Iron for Horizontal Installation, With Thermostatic Air Vent** For Pressures to 175 psig (12 bar)...Capacities to 8,600 lb/hr (3,900 kg/hr)

Model A & Al Series Capacity-30 psi Pressure, bar 10,000 4.000 7.000 3.000 2.500 5.000 Å6 2.000 1.500 3.000 2,500 lb/hr 1,000 ۹ß 2.000 Capacity, Capacity, 1,500 1,000 700 300 250 500 200 400 150 300 5 7 10 2 3 .5.7 2 3 2 3 Pressure, psi



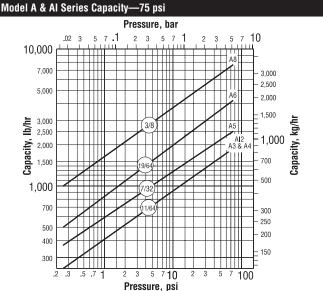
## **Options**

#### Vacuum Breaker—3/8" (10 mm) and 1/2" (15 mm) NPT

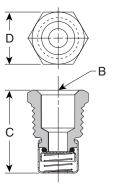
Many times, condensate will be retained ahead of steam traps because of the presence of a vacuum. To break a vacuum, air must be introduced into the system by means of a vacuum breaker.

For maximum protection against freezing and water hammer in condensing equipment under modulated control, vacuum breakers are recommended. Armstrong A and AI Series F&T Traps are available with integral vacuum breakers. Maximum service pressure is 150 psig (10 bar).

Vacuum Breaker							
Size	in	mm	in	mm			
5120	1/2 NPT	15	3/8 NPT	10			
"B" Pipe Connections	3/8 NPT	10	1/4 NPT	6			
"C" Height	1-1/4	32	1-3/32	28			
"D" Width	7/8 Hex	22 Hex	11/16 Hex	17 Hex			



#### Model A & Al Series Capacity-175 psi Pressure, bar 10,000 7.00 3.000 2,500 5 000 2,000 3.00 2,50 000 2,000 kg/hr b/hr 1,50 Capacity, Capacity, .00 70 300 250 50 200 400 300 25 20 15 100 100 Pressure, psi



Designs, materials, weights and performance ratings are approximate and subject to change without notice. Visit armstronginternational.com for up-to-date information.